Timetabling Solutions

Hosted Application





Daily Reports

Daily Reports Guide

introduction to Daily Reports	۷ ۷
User Roles	2
Sign In	2
Open File	3
Sidebar	5
Reports	6
Preview Bulletin	6
Teacher Changes	7
Timetables	8
CRT Timetables	10
Master Timetable	11
Free Teachers, Rooms and Classes	12
Student Lists	12
Summary Reports	12
Teacher Totals	12
Teacher Period Absence Details	14
Yard Duty Absence	14
Teacher Replacement Details	14
Teacher Activities	15
Individual Teacher Summaries	15
Student Activity Totals	15
Selected Day Reports	15
Selected Day Activities	16

INTRODUCTION TO DAILY REPORTS

Daily Reports is a fully hosted web application that provides read-only access to the timetable and selected Daily Organiser data.

The Bulletin can be previewed, along with teacher changes and other reports.

USER ROLES

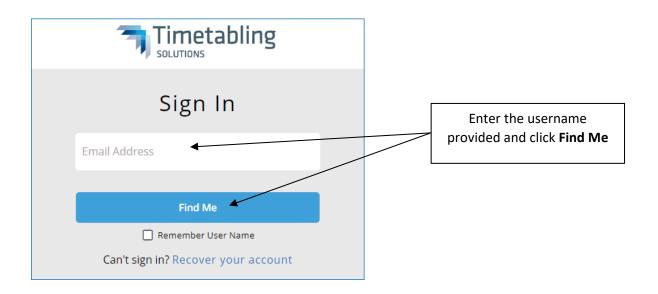
To access Daily Reports a user must be assigned either the Daily Reports Viewer or Daily Reports Viewer – Restricted role by the school's Global or User Administrator. This is done via the Management Portal.

The Daily Reports Viewer role has read only access to the Master timetable and all individual teacher, room and student timetables, student lists and school bulletins. Free teachers, rooms and students along with teacher and student activity totals, selected day reports and file statistics can also be viewed.

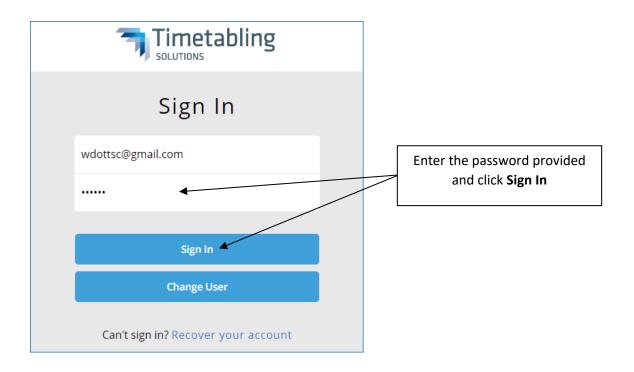
The Daily Reports Viewer – Restricted role has read only access to the master timetable and all individual teacher, room and student timetables, student lists and school bulletins. Free teachers, rooms and students can also be viewed.

SIGN IN

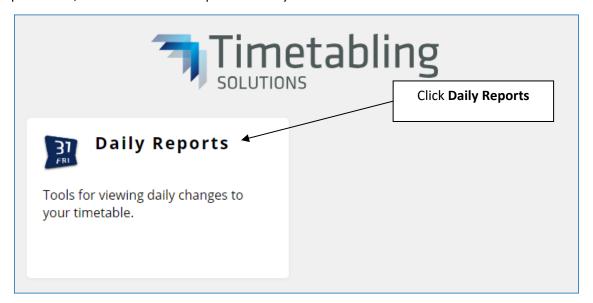
The recommended browsers are Google Chrome, Microsoft Edge, Firefox, Safari or any other Chromium-based browser. To access the Daily Reports App, open your browser and enter the address timetabling.education.



Timetabling Solutions Hosted Application Page 2 of 16

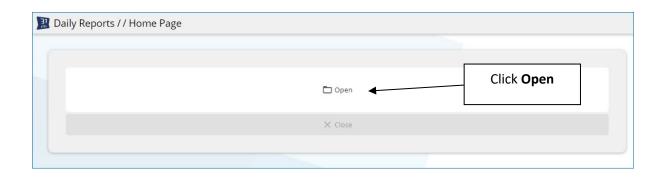


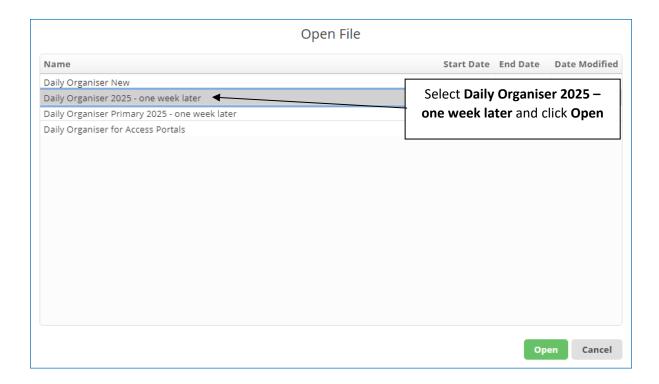
Note: The school's Global or User Administrator will allocate staff a username and staff will create their own password. Timetabling Solutions should not be contacted for individual usernames or passwords, as records are not kept for security reasons.

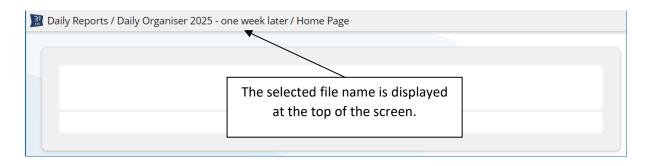


OPEN FILE

A file can be opened for viewing on a particular date.



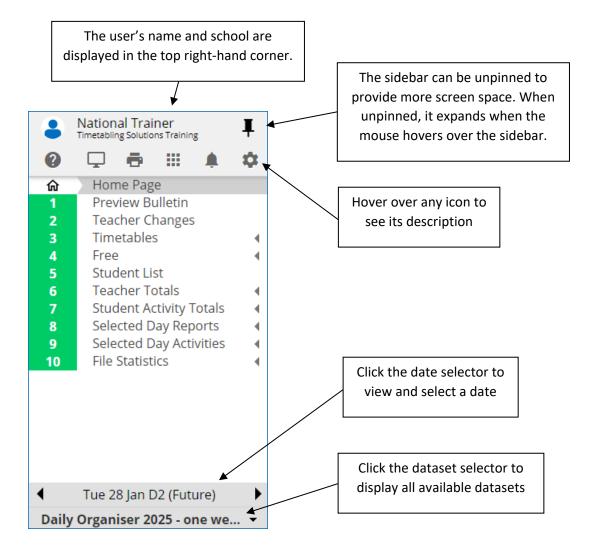




SIDEBAR

The sidebar on the right-hand side of the Home Page is available on all screens. It includes:

- User details
- Icon bar
- Task Tree
- Date Selector
- Dataset Selector



REPORTS

There are various reports in Daily Reports providing information on teacher changes, master, teacher, room and student timetables, the daily bulletin and teacher and student totals.

PREVIEW BULLETIN

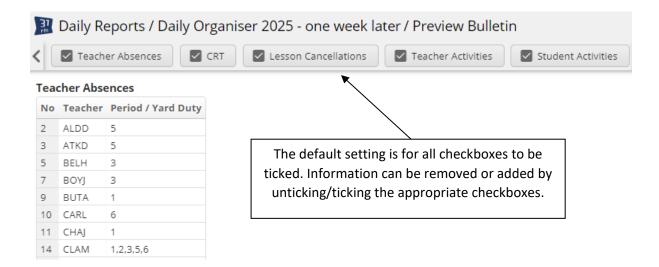
The Bulletin is a summary report that details changes to the timetable for the selected day. The Bulletin can be customised to include particular data and display settings.

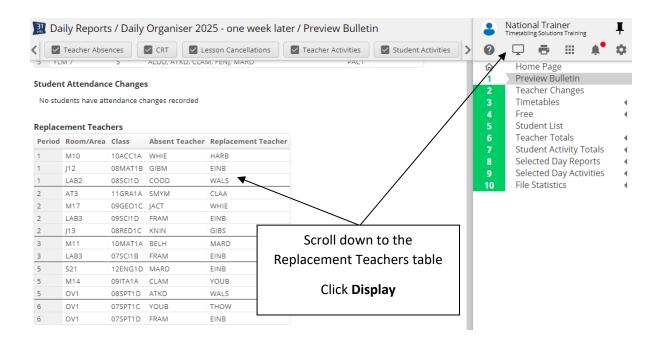
The Bulletin can be printed.

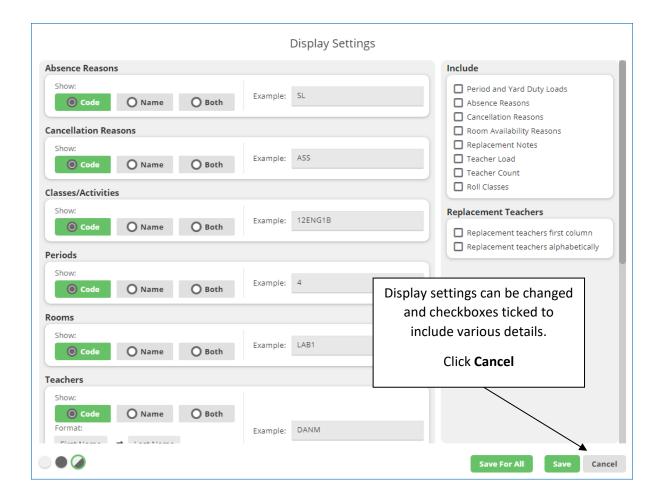


On the Task Tree select:

[1] Preview Bulletin







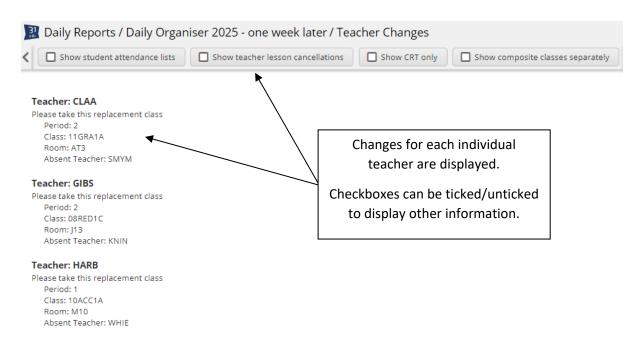
TEACHER CHANGES

The Teacher Changes report lists changes for individual teachers and CRTs for the selected day.



On the Task Tree select:

[2] Teacher Changes

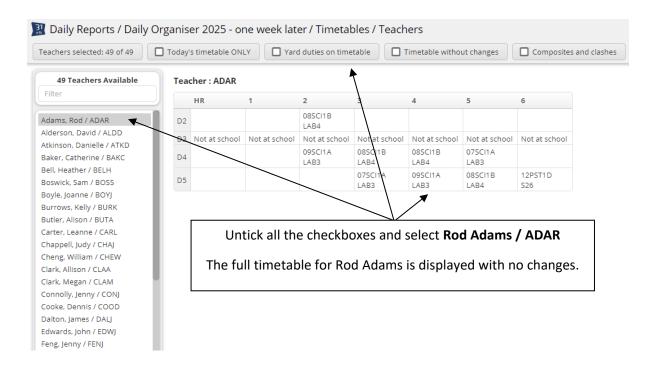


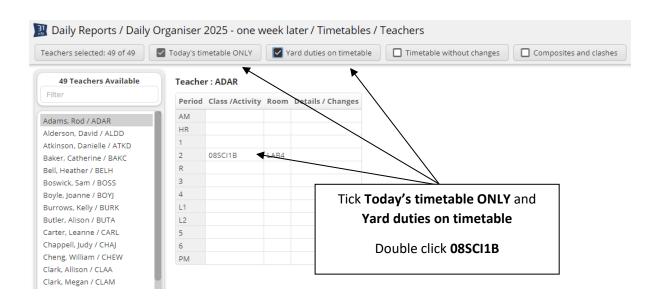
TIMETABLES

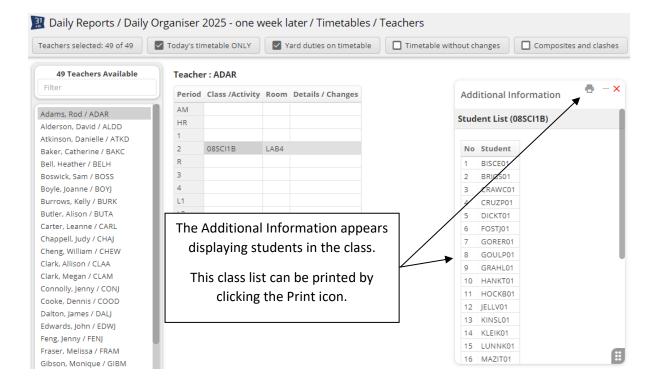
In Daily Reports, timetables for teachers, CRTs, rooms, students and a master timetable can be viewed. Checkboxes are available to change the data displayed for each timetable.

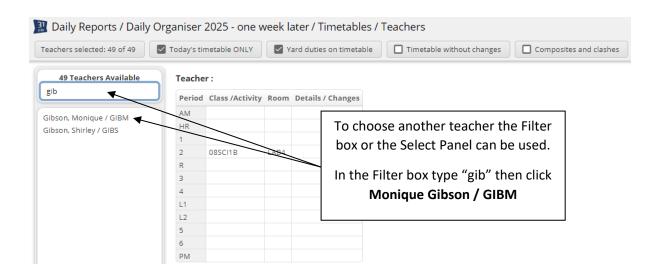


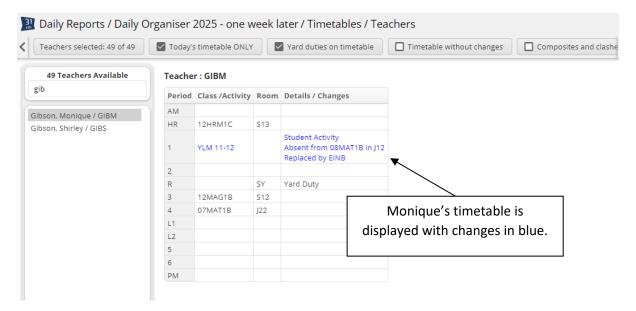
On the Task Tree select: [3A] Teachers











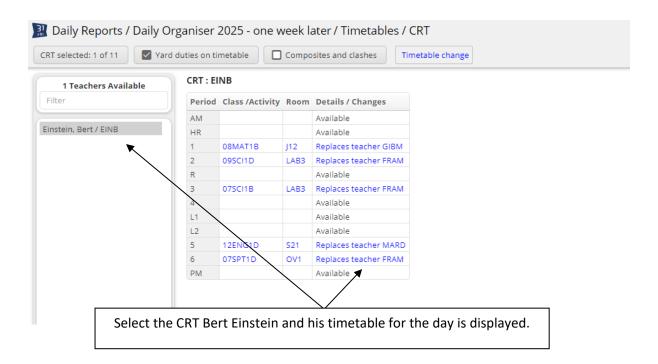
There are similar screens for room and student timetables.

CRT TIMETABLES

Timetables for CRTs used on the selected day are displayed with all classes, activities and duties assigned.



On the Task Tree select: [3B] CRT

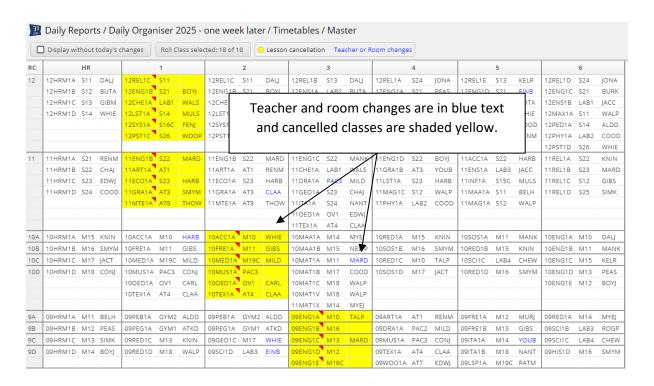


MASTER TIMETABLE

The master timetable displays all classes for the selected day. It can be displayed with or without changes. Note: Student Activities and yard duties are not included in the master timetable.



On the Task Tree select: [3E] Master



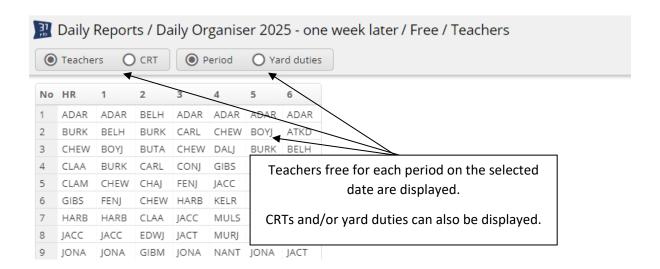
Page 11 of 16

FREE TEACHERS, ROOMS AND CLASSES

The free teachers, rooms and students reports display who is free for each period or yard duty for the selected day.



On the Task Tree select: [4A] Teachers



There are similar screens for free rooms and students.

STUDENT LISTS

A list of all students can be obtained on [5] Student List.

SUMMARY REPORTS

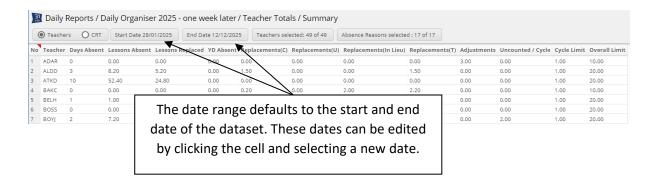
There are two summary reports sections, Teacher Totals and Student Activities Totals. In each section a date range can be selected to give summary reports for specific dates.

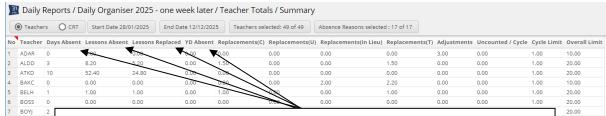
TEACHER TOTALS

Teacher Totals displays summary information for teacher absences, replacements and adjustments made during the selected dates.



On the Task Tree select: [6A] Summary






The first four columns relate to absences:

Days Absent: Number of days a teacher has been absent for at least one period.


Lessons Absent: Total number of lessons a teacher has been absent.

Lessons Replaced: Total number of teaching periods a teacher has been absent and a replacement teacher has been allocated.

YD Absent: Total load of yard duties a teacher has been absent.



The next four columns relate to the various types of replacements Counted (C), Uncounted (U), In Lieu and Total (T).



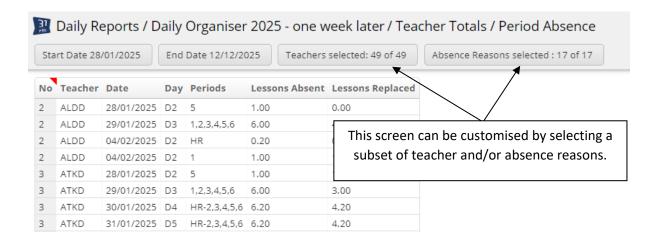
The last three columns – Uncounted / Cycle, Cycle Limit and Overall Limit are a summary of information entered on the [6A] Teacher Details screen in Daily Organiser.

TEACHER PERIOD ABSENCE DETAILS

The Teacher Period Absence screen lists all teacher absences by date with details of periods absent, lessons replaced and absence reasons.



On the Task Tree select: [6B] Period Absence



YARD DUTY ABSENCE

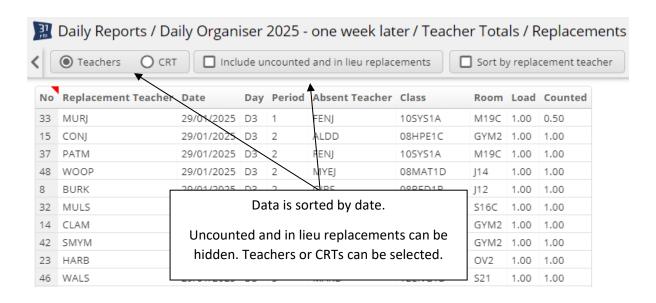
The Yard Duty Absence screen lists all teacher absences by date with details of periods absent, and yard duty sessions absent.

TEACHER REPLACEMENT DETAILS

The teacher Replacements report lists all counted, uncounted and in lieu replacements.



On the Task Tree select: [6D] Replacements



TEACHER ACTIVITIES

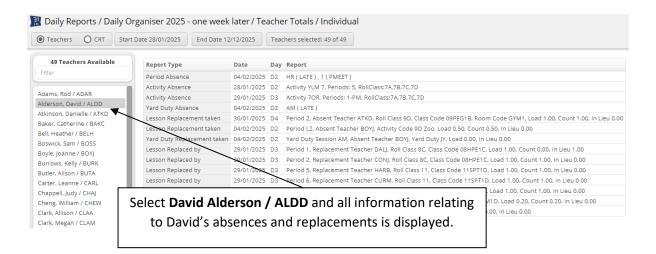
The Teacher Activities report lists all student and teacher activities by teacher with details of start and end dates and roll classes included in the activities.

INDIVIDUAL TEACHER SUMMARIES

The Individual Teacher Summaries screen displays the specific details of absences and replacements for a selected teacher.



On the Task Tree select: [6F] Individual



STUDENT ACTIVITY TOTALS

Student Activity Totals displays summary information for roll classes, students and other activity details for the selected dates.

SELECTED DAY REPORTS

The information in this section refers to the selected day only. Many of the reports are identical to tables included in the Bulletin.

The table below gives a brief description of each report:

No	Report	Description
8A	Absent Teachers	List of teachers absent on the selected day.
8B	Replacement Teachers	List of all replacement teachers on the selected day.
8C	Teacher Summary	Report showing all information relating to teachers and
		CRTs on the selected day.
8D	Lesson Cancellations	List of all cancelled classes for the selected day.
8E	Room Changes	List of all room changes for the selected day.
8F	Student Lesson Changes	List of all classes with updated student numbers.

Timetabling Solutions Hosted Application Page 15 of 16

SELECTED DAY ACTIVITIES

The information in this section relates to activities created for the selected day.

The table below gives a brief description of each report:

No	Report	Description
9A	Teachers	List of activities with teachers made absent for the
		selected day.
9B	CRT	List of activities with CRTs availability for the selected day.
9C	Rooms	List of activities with rooms made available or unavailable
		for the selected day.
9D	Students	List of Student Activities for the selected day.
9E	Students At Activities	List of students who were assigned to an activity for the
		selected day.
9F	Class Lists	List of students who were assigned to a teacher or room in
		an activity for the selected day.

Timetabling Solutions Hosted Application Page 16 of 16